

CM62-EZs-II

In-Ceiling Speaker



CM62-EZS-II PRODUCT SPECIFICATIONS						
System Type	6.5", coaxial, in-ceiling, sealed (32 W transformer for 25/70.7/100 V or transformer bypass)					
Impedance (Nominal)	16 Ω					
Sensitivity dB @ 2.83 V/1 M	87.5 dB					
Sensitivity dB @ 1 W/1 M ¹	90.5 dB					
Frequency Response (±3 dB) ²	135 Hz - 22 kHz					
Frequency Response (±10 dB) ²	75 Hz - 22 kHz					
Max. Program Power ³	100 W					
Max Continuous Power RMS ⁴	50 W					
Max. Power SPL @ 1 M ⁵	107.5 dB					
Coverage Angle (±6 dB @ 2 kHz)	140°					
Coverage Angle (±6 dB @ 10 kHz)	105°					
Coverage Angle (Averaged 2-10 kHz)	80°					
Directivity Factor (Q)	5.1 (Averaged 100 Hz - 10 kHz) 5.2 (2 kHz)					
Directivity Index (DI)	6.2 dB (Averaged 100 Hz - 10 kHz) 7.2 dB (2 kHz)					
Tap Selector	Six-position rotary switch with transformer bypass position					
Transducer: Low-Frequency Driver	165 mm (6.5") treated fiber cone, cloth surround					
Transducer: High-Frequency Driver	25.4 mm (1") silk dome tweeter					
Low-Frequency Voice Coil	25.4 mm (1")					
Crossover Frequency	4.0 kHz					
Network Type: Low Pass	12 dB per octave, 2nd order					
Network Type: High Pass	6 dB per octave, 1st order					
Enclosure Alignment	Sealed					
Enclosure Material	Drawn steel backcan with ABS baffle					

Painted steel (paintable)

245.6 mm | 9.67"

95.3 mm | 3.75"

8.6 mm | 0.34"

3.2 kg | 7 lbs

One per box

and wire nuts

EZ-JBOX)

IPX3

266.7 mm | 10.5"

298.5 mm | 11.75"

4 position ceramic terminal strip

0.9 mm | 0.04" - 40.6 mm | 1.6"

CE, EN54, RoHS, UL1480A, UL2043

Tile bridge, UL-listed flex conduit clamp, paint shield, hole template,

Pre-construction bracket (AC-CMEZ-6/8-PCB), junction box (AC-CM-

¹ 1 W/1 M sensitivity determined using nominal impedance

Grille

Inputs

Backcan Diameter

Backcan Height

Visible Diameter

Mounting Hole Diameter

Included Accessories

Optional Accessories

Min. / Max. Ceiling Thickness

Visible Height

Weight

Packaging

IP-Rating

Certifications

Description

The CM62-EZs-II is a 6.5", coaxial, two-way, blindmount, in-ceiling speaker which delivers true high efficiency and performance across the operating bandwidth. By incorporating a 6.5-inch treated-fiber driver with cloth surround in a sealed drawn steel backcan, this speaker delivers maximum frequency response (75 Hz - 22 kHz, ± 10 dB) in a compact design.

Mounting hardware is included and features a constant-tension winged mounting system with a 21-gauge "full metal" steel tile bridge ensuring rapid and secure installation in any sheetrock or drop-tile application. For easy ordering, stocking and installation, this series includes a color-coded (green) tile bridge, optional pre-construction bracket, and a six-position tap switch for 25, 70.7, and 100 V applications with transformer bypass position.

Features

- Engineered for applications with limited plenum space incorporating a SoundTube-specific shallow backcan with an installed depth of only 3.5"
- One 6.5" (165 mm) treated fiber woofer with cloth surround and one 1" (25.4 mm) silk dome tweeter
- Easy-access six-position tap switch for 25/70.7/100 V and 16 Ω transformer bypass position allows for easy ordering, stocking, and installation
- Reduced amplification costs with maximum efficiency including 90.5 dB sensitivity and 16 Ω impedance
- Superior voice intelligibility with a 10 kHz coverage angle of 80° (Independently verified)
- Cost-effective 16 Ω settings allows for the use of multiples of two, four, or six speakers in a system using a standard amplifier without a transformer
- Incorporates a painted steel grille for lasting durability
- Adaptable to material thicknesses ranging from 0.04" (0.9 mm) to 1.6" (40.6 mm)
- UL1480A and 2043, CE (EMC Directive 89/366/ EEC, EN55020, EN55013) approved
- High-quality black or white painted finish. Custom colors available. Grille is paintable
- Included accessories: tile bridge, UL-listed 0.5inch flex conduit clamp, paint shield, and two wire nuts
- Optional accessories: color-coded (green) preconstruction bracket (AC-CMEZ-6/8-PCB), junction box (AC-CM-EZ-JBOX)

² Frequency response measured in half or full space as dictated by speaker mounting configuration

³ Max program power is 3 dB above max continuous power

⁴ Continuous power rating, EIA-426-B test

⁵ Max output based on max continuous power



CM62-EZs-II

In-Ceiling Speaker

Transformer Taps

70.7 V	Output	100 V	Output	25 V	Output
32 W	105.5 dB	32 W	105.5 dB	4 W	96.5 dB
16 W	102.5 dB	16 W	102.5 dB	2 W	93.5 dB
8 W	99.5 dB	8 W	99.5 dB	1 W	90.5 dB
4 W	96.5 dB	4 W	96.5 dB	0.5 W	87.5 dB
2 W	93.5 dB				

Applications

Developed specifically for the paging and background music applications where cost, quality and fit are paramount, the CM62-EZs-II is ideal for hotels, retail stores, restaurants, airports, churches (under eave), or boardrooms. Indeed, the entire CM-EZ-II series is engineered for installations where high-efficiency and rapid installation are critical attributes. For applications requiring additional bass response, SoundTube's CM1001d-T subwoofer provides true low-end response down to 41 Hz.

Patented Technologies

SoundTube Entertainment and the MSE Audio Group constantly develop new technologies which enhance audio product performance. SoundTube Entertainment innovations are protected by multiple U.S. and international patents, which explicitly cover SoundTube dome, enclosure and dispersion technologies. The MSE Audio Group actively defends its patents in order to protect SoundTube resellers and end-users.

Technical Data and Specification Tools

SoundTube Entertainment strives to provide complete and effective technical information and data to dealers, engineers and designers. All data is available from SoundTube Entertainment or at www.soundtube.com.

Technical data and downloads include:

- EASE[™] data 3-D polar plots.
- EASE[™] Address 2-D modeling for distributed systems
- AutoDesk® Revit® software
- Tech Sheets technical information and architectural specs for system engineers
- SoundTubeSPEC[™] Proprietary speaker placement software

Independent Acquisition and Verification

All data for SoundTube speakers is independently collected from and verified by NWAA Labs (www.nwaalabs.com) using their proprietary MACH testing system. All data is collected and analyzed according to ASTM, ISO and AES standards using EASERA, TEF and MLSSA. Full balloon data including both phase and magnitude is compiled into a variety of formats including EASE 4.x, GLL and CLF.

Architectural Specifications

The loudspeaker shall consist of one 165 mm (6.5") low-frequency transducer and one 25.4 mm (1") high-frequency transducer with a frequency dividing network installed in a sealed enclosure. The low-frequency transducer shall have a treated fiber cone material with cloth surround. The high-frequency transducer shall be constructed of silk material using a balanced-dome configuration.

Performance specifications for a typical production unit shall be as follows: Usable frequency range shall extend from 75 Hz - 22 kHz (± 10 dB). The loudspeaker shall include a selectable 25, 70.7, and 100 V and 16 Ω transformer bypass position. The frequency dividing network shall have a crossover frequency of 4.0 kHz. Rated power capacity shall be at least 50 watts continuous (RMS) and conform to EIA-426-B testing. Maximum continuous power output at 1 meter shall be 107.5 dB SPL.

The backcan shall be constructed of galvanized steel with an ABS plastic baffle. The grille shall be constructed of painted steel. Shipped complete with UL-listed flex conduit clamp, color-coded tile bridge (to match color-coded backcan), grille, wire nuts, cut-out template and paint shield. The integrated in-ceiling speaker is engineered for high performance and rapid installation in plenum spaces. The unit incorporates three additional attachment points for added security, or code satisfaction where required.

Installation for the speaker shall be by two-screw, blind-mount, constant tension winged assembly with a clamping allowance of 0.04" to 1.6". The external wiring shall be via 4-position ceramic terminal strip accepting up to 12-gauge wire.

The maximum backcan dimensions shall be no more than 245.6 mm (9.67") in diameter by 95.3 mm (3.75") in height. The maximum visible dimensions shall be no more than 8.6 mm (0.34") in height by 298.5 mm (11.75") in diameter. The unit is factory preset to the 32 W setting in the 70.7 V mode with a tap switch located on the front baffle.

The system shall be the SoundTube CM62-EZs-II for both low- and high-impedance applications.

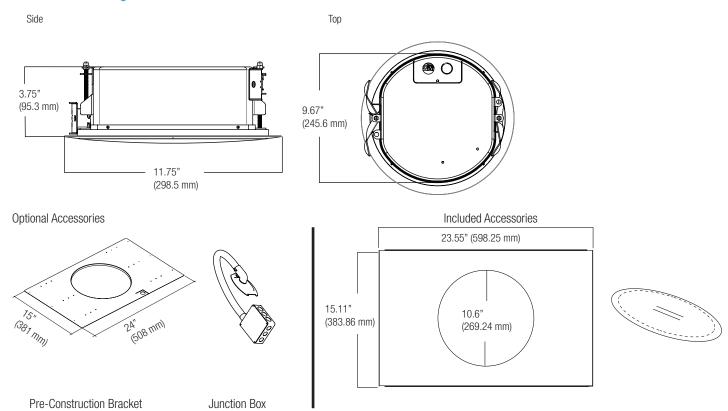
SoundTube[®]

13720 W. 109th St. Lenexa, KS 66215 Phone: 913.663.5600 Fax: 913.663.3200 Toll Free: 855.663.5600 www.mseaudio.com

All SoundTube speakers come with a 5-year limited warranty and 3-year warranty on all electronics.

In-Ceiling Speaker

Mechanical Drawings



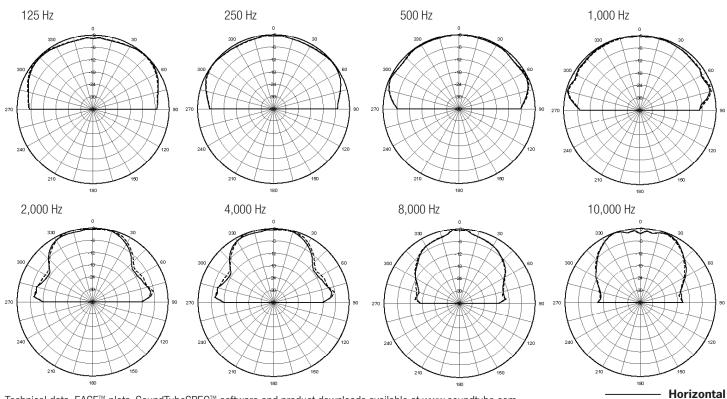
Tile Bridge

Paint Mask

Vertical

Plots

(AC-CMEZ-6/8-PCB)



Technical data, EASE™ plots, SoundTubeSPEC™ software and product downloads available at www.soundtube.com

(AC-CM-EZ-JBOX)



CM62-EZs-II

In-Ceiling Speaker



60

30

8

-- -3dB

— -6d B — -9dB

8

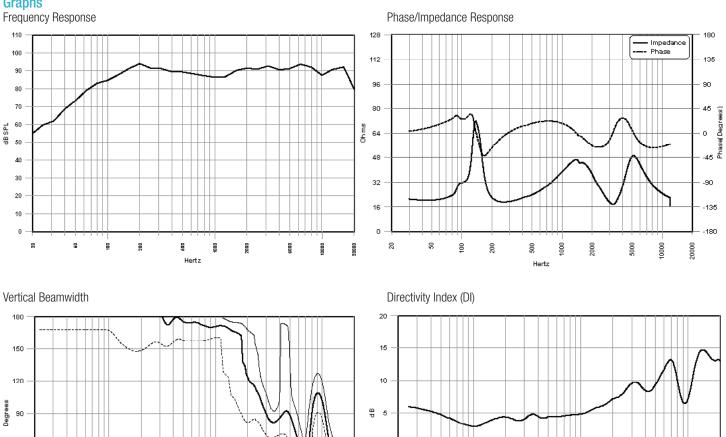
8

200

Hertz

2000

2000



0

-5

-10

2

8

ş

â

200

Hertz

2000

2000